
www.genscript.com

860 Centennial Ave., Piscataway, NJ 08854, USA Toll-Free: 1-877-436-7274 Tel: 1-732-885-9188 Fax: 1-732-210-0262 Email: gene@genscript.com

All Rights Reserved. All content described by GenScript is copyright of GenScript USA Inc. unless specifically identified otherwise. This includes all imagery, text and programmatic computer code. B-Gen1207E1



OptimumGeneTM Codon Optimization Most Cited Genetic Codon Designer for Protein Expression



Custom Service



Still struggling with your protein expression?

My protein does not express in heterologous systems My protein has a low expression level My protein cannot fold properly My protein loses it proper function

Now,

. . .

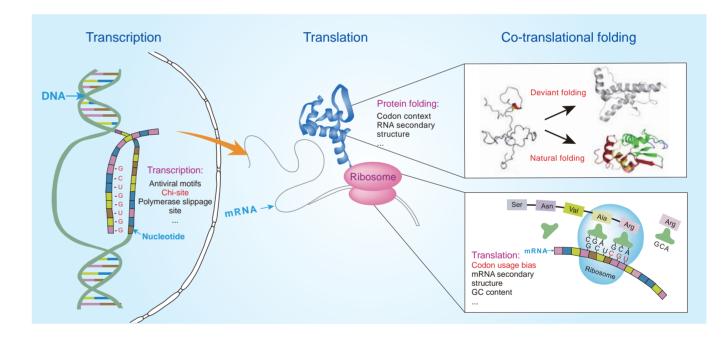
GenScript proprietary OptimumGene[™] technology can conquer all of these obstacles.

GenScript OptimumGene[™] Codon Optimization -Most Cited Genetic Codon Designer in the Industry

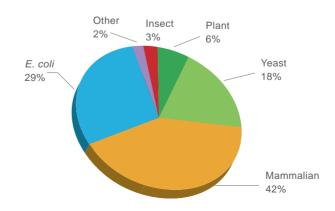
- Most cited gene optimization algorithm OptimumGene[™]
- Increase protein express level up to 100-fold
- Comprehensive usage tables for optimization in any host species
- Professional service from PhD level customer service representatives

GenScript's proprietary OptimumGene™ codon optimization is the most cited technology for gene design. The technology takes the entire mRNA structure, various cis-elements and codon adaptability into consideration, as opposed to traditional optimization methodologies which only partially consider the codon usage frequency and the structure of mRNA.

OptimumGene™ codon optimization typically increases protein expression level in *E. coli* up to 100-fold. Using proteins with the highest levels of expression, you can quickly obtain meaningful results while saving time and money.



Track Record in Each Expression System





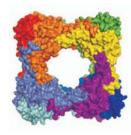
GenScript USA Inc. is a global integrated biology service company providing custom services, custom reagents, catalog reagents, and bulk quantity biological components. Headquartered in Piscataway, New Jersey, US, the company has sold her service and products to more than 30,000 customers from top 20 global pharmaceutical giants, research scientists in academic institutes and biotech companies in over 70 countries.



Fig. 1. Based on our records, the OptimumGene™ codon optimization has successfully optimized over 60,000 sequences in almost all major expression systems.

Papers Published in Nature Cited OptimumGene[™] Codon Optimization

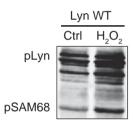
• Story 1. An enzyme allowing an acid-loving bacterium feeding CS,



Many bacteria (e.g. Acidianus) living in volcanic hot wells obtain energy from CS, instead of CO,. Scientists from Radboud University Nijmegen (Netherlands) found the unique structure of an enzyme that allows the microbe to efficiently utilize CS₂ as the main energy source. GenScript used OptimumGene™ technology to maximize the expression level of the gene in E. coli, making it possible to study the structure biology of this key enzyme.

(Reference: M. J. Smeulders, et al. Evolution of a new enzyme for carbon disulphide conversion by an acidothermophilic archaeon. Nature. 2011. 478: 412-416)

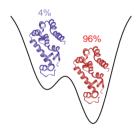
Story 2. Lyn protein mediates leukocyte wound attraction



Little is known how immunity cells were activated by wounding signals, such as H₂O₂. Scientists from UW-Madison (USA) found that a neutrophil protein, Lyn, serves as a sensor in this process. GenScript used OptimumGene[™] technology to optimize the expression of zebrafish Lyn gene in HEK293 cells, making it possible to have the protein available in bulk for in vitro assays.

(Reference: S. K. Yoo, et al. Lyn is a redox sensor that mediates leukocyte wound attraction in vivo. Nature. 2011. 480: 109-114)

Story 3. Structures of T4 lysozyme in solution •

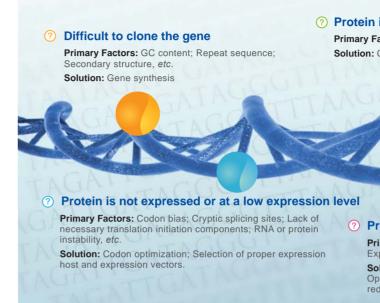


Proteins undergo structural conformations transitions in solution. Some proteins' structural conformations exist only for short periods of time, making them extremely difficult to study. Scientists from University of Toronto (Canada) established a robust method to model the structures of T4 lysozyme in solution. GenScript used OptimumGene™ technology to optimize the expression of the T4 lysozyme gene in E. coli, thereby maximizing the protein production of T4 lysozyme for structural biology study.

(Reference: G. Bouvignies, et al. Solution structure of a minor and transiently formed state of a T4 lysozyme mutant. Nature. 2011. 477: 111-117)

LETTER	LETTER	LETTER		
Lyn is a redox sensor t attraction <i>in vivo</i>	Evolution of a new enzy conversion by an acido	Solution structure of a minor and transiently formed state of a T4 lysozyme mutant		
ia Kan Yoo ¹ , Taylor W. Starnes ⁷ *, Qing Deng ⁷ * & Ani	Marjan I, Smeuklers ¹⁴ , Thomas R. M. Barends ²⁴ , Arjan P. Ahmad F. Khalem ² , Andreas Mennel ² , John Herman ² , R. Lina Ross ¹ , Ilme Schlichting ² , Mike S. M. Jetters ¹ & Huah.	Gallianne hiwvigniev ^{3,34} , Pranedh Vaharqualli ^{3,33} , D. Flemming Hansen ^{3,33} , Brano E. Gorreia ^{6,5} , Oliver Lange ⁴ , Alaji Bah ⁴ , Robert M. Verson ^{6,4} , Frederick W. Dablquist ⁷ , David Baker ⁴ & Lowis E. Kay ^{1,3,5,4}		
Times weaking induces the regist eccutions of the Workshot and tumorizen a type of "which weak". Workshot and tumorizen a type of "which we want". In the second second second second second second second is injusted the second	Extremedulii: erganisme revelue questituid extreme for exercit encludulinas, statichneng theremptilic trackens the in the margine of volcastic infiftram south their energy reduced anglene compounds such as hydrogen subplici- and curbon displicit (CSys ¹). The collision of these comp- classical static static static static static static static characterizes softwares. The hyperthermophilic statications ing of the Sulfatare volcanic Collection, and the avail- ing of the Sulfatare volcanic Collection, and the static term static sta	Proteins are informetly plantic molecules, whose functions when called \$\physhold\$, mean conversion between different molecules are called \$\physhold\$, mean conversion between different molecules are nearly standing are provided in the different molecules are nearly standing are an observations. The standard marginal time training the standard marginal are and the standard marginal standard marginal are and the standard marginal are called as when the standard marginal are called as when the standard marginal are highlight attacked are marginal and marginal marginal are and the standard marginal are an area are an a number of the standard marginal area are an area are called as when the standard marginal area are an area are highlight attacked are marginal area are area are an instantion of the standard marginal area called as being a standard marginal area and an area area area are area are an an instantion of the standard area area are an instantion of the standard area area are an instantion of the standard area are area are an instantion of the standard area area are an an instantion of the standard area area are an instantion of the standard area area are an area instantion of the standard area area are areas instantion of the standard area area are areas instantion of the standard area area area are areas instantion of the standard area area area are areas instantion of the standard area area area area area area are areas instantion of the standard area area area area area area area		

Gateway to Smooth Molecular Biology and Protein Research!



What Our Customers Say...

"I think GenScript provides absolutely excellent service in a timely fashion. I have primarily used GenScript to order codon optimized artificial genes. Ordering artificial genes on their website or via Email makes this especially facile because I can simply inquire about a gene, get a quote and then get a PO number. I also think their technical support are wonderful people, they have been most helpful in facilitating the process. I am so impressed with them that I have recommended them to several of my colleagues."

- Dr. Maria Schumacher, The University of Texas MD Anderson Cancer Center, USA

"GenScript is the company that I have entrusted my project with. The delivery of your gene synthesis is on time and the OptimumGene™ technology on your Gene-on-Demand[™] gene synthesis platform has increased my gene expression dramatically. I am very happy with my results and GenScript is always my first choice for gene services."

- Dr. Bin He, Bristol-Myers Squibb, USA

"GenScript provides fast, professional protein synthesis services at very reasonable prices. By making it cost-effective to outsource protein production, GenScript has made it possible for my lab to focus on our own area of expertise and get more research done. The detailed planning, updates, and reports that GenScript provides all of the quality control that one could ask for. I strongly recommend GenScript's protein production service."

- Dr. Barry Bradford, Kansas State University Department of Animal Sciences & Industry



Protein is truncated

Primary Factors: Codon bias; Cryptic splicing sites, etc. Solution: Codon optimization; Adjust protein purification parameters

Protein is not properly folded or lose functions Primary Factors: Hard to form S-S bond: Expression is too fast, or the level is too high, etc. **Solution:** Codon optimization to control the translation rate: Optimize protein expression conditions: Alter host cytosol's reduced environment; Use tags promoting S-S bond formation

Proven Increase in Protein Expression & Protein Solubility

0 N	Native		Synthetic		tic	Expression	Solubility	
Gene Name	1	2	3	1	2	3	Syn vs Nat	Syn vs Nat
CBR1								
CBR3								
GMDS								
HADH2								
HSD17B2								
HSD17B4								
MGC4172								
PECR								
RETSDR2								
SPR								

Expressed Expressed, Soluble and Purified Not Expressed

- Targets shown improvement of expression and/or solubility with synthetic gene after codon optimization
 - 1. Total Cellular Protein
 - 2. Soluble Fraction
 - 3. Eluted Fraction

Fig. 2. GenScript OptimumGene™ codon optimization genes increased the yield of expression (8 out of 10 genes) and the degree of solubility in some cases (6 out of 10 genes) compared to the native genes.

(Reference: N. A. Burgess-Brown, et al. Codon optimization can improve expression of human genes in Escherichia coli: A multi-gene study. Protein Expression and Purification. 2008. 59: 94-102)

Codon Optimized Synthetic Gene Enable Functional Folding of Recombinant Enzymes

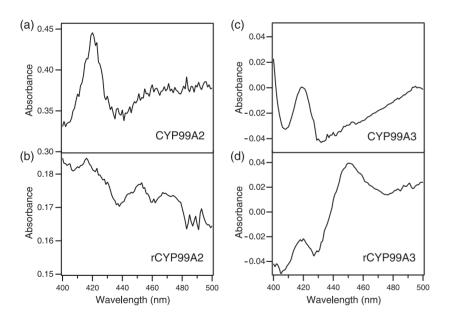
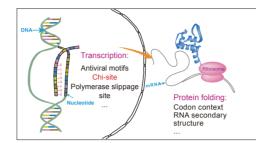


Fig. 3. The recombinant enzymes (CYP99A2 & CYP99A3) expressed from native gene sequences are mis-refolded and lose their functions (a) &(c); while those expressed from codon optimized synthetic genes are properly folded and have proper functions (b) & (d).

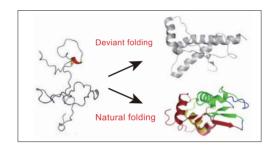
(Reference: Q. Wang, et al. CYP99A3: functional identification of a diterpene oxidase from the momilactone biosynthetic gene cluster in rice. Plant Journal. 2011. 65: 87-95)

Factors Considered for Codon Optimization

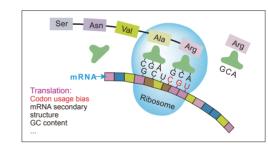


Transcription:

GC content, CpG dinucleotides content, Cryptic splicing sites, Negative CpG islands, SD/kozak sequence, TATA box, Terminal signal

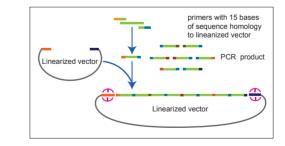


Codon usage bias, Interaction of codon and anti-codon, Codon-context, RNA secondary structures



Translation:

Codon usage bias, GC content, mRNA secondary structure, Premature PolyA sites, Internal chi sites and ribosomal binding sites, RNA instability motif (ARE), Inhibition sites (INS), Stable free energy of mRNA, Internal ribosome entry sites



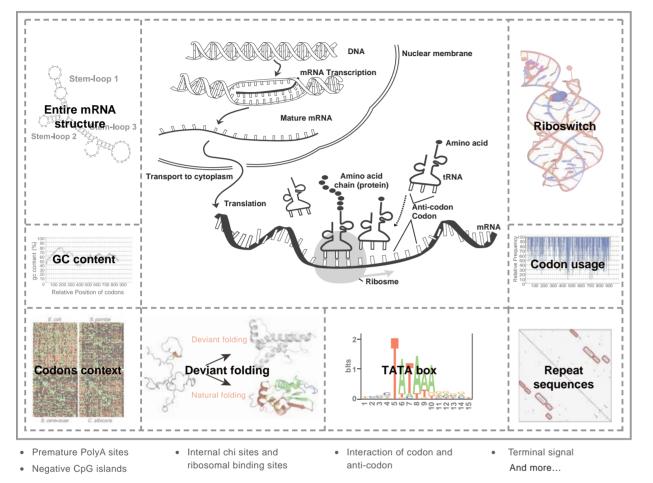
Gene Synthesis: GC content, Repeat sequence, Secondary structures



Protein Refolding:

Codon Optimization Algorithm

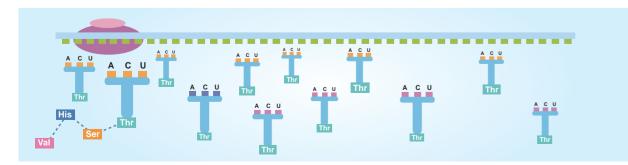
Multi-parameter Optimization



1. tRNA Abundance:

Translational efficiency depends on availability of tRNAs. tRNA content is the major determinant of the bias between groups of codons recognized by different synonymous tRNAs. Codons recognized by abundant tRNAs are used more often than those recognised by rare tRNAs, particularly in highly expressed genes, probably owing to selection at the level of translation against codons recognized by rare tRNAs.

(Reference: M. Bulmer. Coevolution of codon usage and transfer RNA abundance. Nature. 1987. 325:728-730)



2. Codon Bias

The use of synonymous codons is strongly biased in the bacterium Escherichia coli, yeast and some higher organisms, which directly affect the translation efficiency. In table 1, the codon usage frequencies of four organisms are partially listed, which sufficiently illustrates how important it is to consider codon bias when expressing genes in a heterologous system.

Table 1. Part of the codon usage table for insect, yeast, E. coli, and human.



		Sf9	Pichia pastoris	E.coli	Homo.sapiens
	GGT	0.34	0.44	0.35	0.16
Gly	GGC	0.31	0.13	0.37	0.34
	GGA	0.28	0.33	0.13	0.25
	GGG	0.07	0.10	0.15	0.25
	TTA	0.09	0.16	0.02	0.07
	TTG	0.19	0.32	0.03	0.13
Leu	CTT	0.12	0.17	0.15	0.13
	CTC	0.21	0.08	0.13	0.20
	CTA	0.09	0.11	0.05	0.07
	CTG	0.30	0.16	0.62	0.41
c	CGT	0.24	0.16	0.36	0.07
	CGC	0.24	0.05	0.36	0.19
	CGA	0.08	0.10	0.07	0.11
Arg	CGG	0.06	0.05	0.11	0.21
	AGA	0.19	0.48	0.06	0.20
	AGG	0.19	0.16	0.04	0.20
	UUU	0.27	0.54	0.57	0.46
Phe	UUC	0.73	0.46	0.43	0.54
	AUU	0.30	0.50	0.58	0.36
lle	AUC	0.54	0.32	0.35	0.47
	AUA	0.16	0.18	0.07	0.17
	GUU	0.20	0.42	0.25	0.18
Val	GUC	0.29	0.23	0.18	0.24
	GUA	0.17	0.15	0.17	0.12
	GUG	0.34	0.20	0.40	0.46
	UCU	0.17	0.29	0.11	0.19
	UCC	0.21	0.20	0.11	0.22
	UCA	0.17	0.18	0.15	0.15
Ser	UCG	0.13	0.09	0.16	0.05
	AGU	0.14	0.15	0.14	0.15
	AGC	0.18	0.09	0.33	0.24



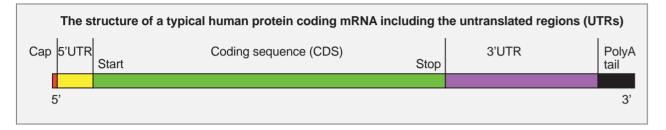






3. Entire mRNA Structure

Besides 5' UTR and 3' UTR, the entire mRNA structure has an influence on the protein translation process. Recently, in a systematic investigation of determinants of protein expression, the predominant role of mRNA folding, especially the mRNA structure around RBS has been highlighted. There are plenty of reports on significantly increased protein expression by reducing the secondary structure around the start codon.



(Reference: G. Kudl, et al. Coding-sequence determinants of gene expression in Escherichia coli. Science. 2009. 324:255-258)

4. Gene Design Indexes

Codon adaptation index (CAI)

The parameter CAI (codon adaptation index) describes how well codons match the codon usage preference of the target organism. The range of CAI is 0-1.0. A CAI of 1.0 would be perfect and a CAI of > 0.8 is considered as good.

(Reference: G. A. Gutman and G. Wesley Hatfield. Nonrandom utilization of codon pairs in Escherichia coli. Proceeding of the National Academy of Sciences USA. 1989. 86: 3699-3703)

Codons context index (CCI)

Many investigations have shown that the expression of a heterologous gene is influenced dramatically by the genetic context of a specific host. Codon context such as codon usage, dicodons usage, translational kinetics and GC content, characterizes an integrative evolutional environment of codon selection of a species.

(Reference: S. Boycheva, et al. Codon pairs in the genome of Escherichia coli. Bioinformatics. 2003. 19: 987-998)

OptimumGene[™] Codon Optimization is designed for proteins:

- Which do not express in heterologous systems
- Which have low expression levels
- Which cannot fold properly
- Which lose their proper functions

OptimumGene[™] Codon Optimization Analysis Report

- The one cited by thousands of research publications



Start your project with the best gene sequence optimized for protein expression

FREE genetic codon optimization service is available from GenScript PhD level customer service representatives. Call 1-877-436-7274 (Toll-Free), or send your sequence and your requirements to gene@genscript.com for professional assistance.

Technical Support

From PhD level customer service representatives



860 Centennial Ave., Piscataway, NJ 08854, USA Toll-Free: 1-877-436-7274 Tel: 1-732-885-9188 Fax: 1-732-210-0262 Email: gene@genscript.com



ion Partner in Drug Discovery!	mevation Partner in Drug Discovery!	per Innovation Partner in Drug Discovery!
	GC%(54.43)	
	21	CTOCKS WAAS TT
		TUCKSCCKARGCTUCKSCKGAAGTTC
TUT 5-2(19138)	CTUTIS CTUTICS OF CTATOTICTICS	
700 4.1(22188)	ATOUTTOTUATCTUTUCCOCCTU	ATGAACUATTCOTTALLCAT
758 1.01 3623)	BOUDTCONSCRACTOCALOCCISAL	RESISTER TOTAL CALIFORNIA CALIFORNIA
200 13.0(\$2991)	CURRENCESCOSCIENTIFIC CROCKET	
	RABOTOBOOGATOOGACCCOUFTC	10 928 ATT 172 CAM
COT 20.8(73197)	WITTUCA/SUGAACTOCTOCCOCTO	COCHREADCOCATACODOUTCACCAACO
COC 19.7(72212)	BORTIGAAATCATUTTCOCCOCAA	A CONTRACTOR OF A CONTRACTOR
CUR 3.8(13864)	CTURTURACHARTTOOTTONACAT	AMACTO MACON MAL
000 5.9(21552)	STGRCCAMATTOTOTOTOCACOUTT	AND ANA
	ASTCHICTIGAATOCATICTUTCCO	RATIAAACTUACTUACCACACACAAACOO
AUT 0.9(36297)	CRASHTSCHOAAACSCOUTTTAC	
A3C 15.2(55551)	TAAAASCOTOTOGRACASTOGTOA	TRACTS DACATE
ADA 3,4(13152)		TONT AGAACTIGACE TORODOGACCC
A00 2.1(7607)		
		A TAC TAC
MUT 25.51 933251	and a second	ACCOUNTACTEROCOCTTIPRODC
RC 27.1(99390)	THE OWNER AND CONTACTOR	and the second se
KA 9.5(34799)	WARTACCOMONACCIOTACTTC	AND
R00 12.31 412771		TOMASAACASASTTSAACASTOSTGA
	AACHALOGOCI.TTNET	
	TOGAGEOMACAACOBCATCODC	
	and the second	
	NUTRICOTOCTOCTOCOCOCOCO	
SOLCAL PRODUCTION		
REPORT AND AND THE REPORT AND A PARTY OF A P	Marriello Cital CCD	
A CONTRACTOR OF A CONTRACTOR OFTA CONT	MIDCINIA DODCCALIZADOCCACIÓN	
OLDVL WHEATLANKYA		
ILIVILIARIA TAFKVA	CTRONC TROUTINGS	
A A A A A A A A A A A A A A A A A A A	ADDOCTRONOCALCTROCTOCOC	
TVALAD CONTLOORY		
WHALKSCEPELOOK?	A DECEMBER OF AND DECEMBER OF A DECEMBER OFO	
ALLOCEPELOORP	THOSE AS TO CONTROL OF THE PARTY OF THE PART	
E.Ipma	and set a	
VLAN TALAN LANDAND	TURAR CHARTER CONTACT	
ATTENT TERMENT	TRAMACRAATTICTTPROTACE	
	20ATEACT	
Inconstruction of the local division of the	ACCAL STOLATON	
*#CENERGANDER	DOMAGGING STORTGAN (STA	
		percent of the second se
	MERGE LES	Nutrente, U.S.
	And and the other	THE PERSONAL PROPERTY AND INCOME.
Web: wave gamecript.com	Web www.persolpt.com	Web www.panacript.com
personal com	genecipt.com	periodript.com